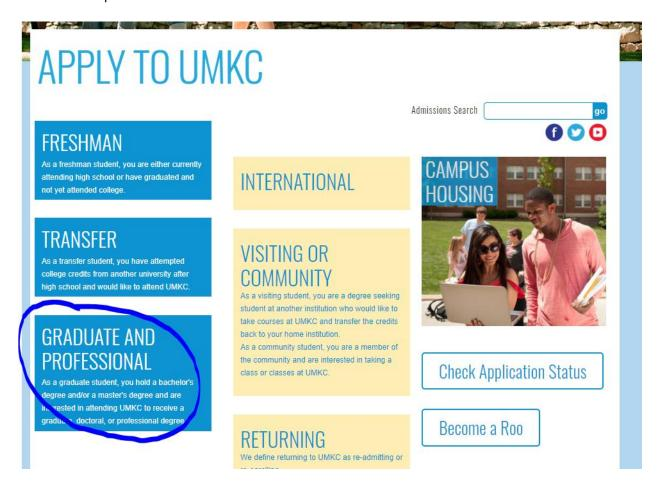
## Steps for Submitting the General App for the M.D. program

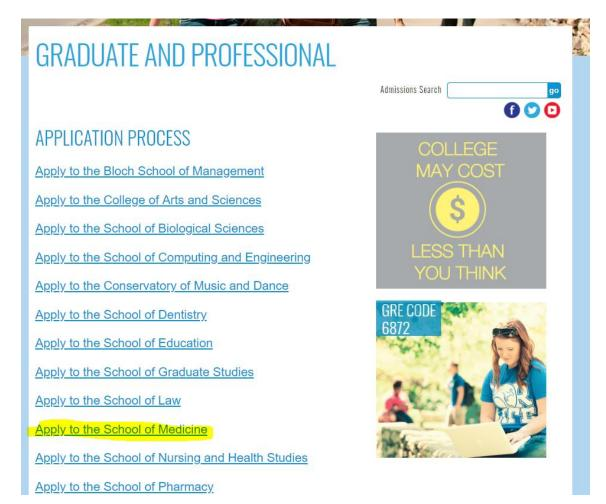
## Step 1

Go to the UMKC Admissions website at: <a href="https://www.umkc.edu/apply/">https://www.umkc.edu/apply/</a> and select the Graduate & Professional Option.



Step 2

Under Application Process select Apply to the School of Medicine



## Step 3 Click on Apply Now

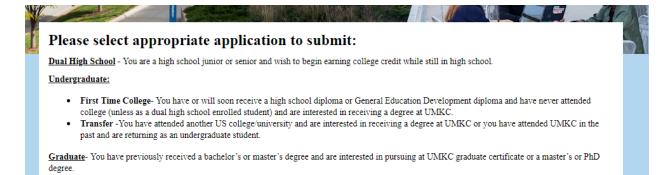
To submit the application, you will be prompted to pay the non-refundable application processing fee.



Check Application Status

## Step 4

You will need to Create an Account under First-time Users to start a new application. Once you have created an account you will be submitting a Professional App and will select 2020 Doctorate of Medicine (M.D.) for the spring 2020 MD Only application.



<u>Professional -Y</u>ou have received a bachelor's or master's degree and are interested in a professional degree at UMKC.

<u>Visiting</u> - You are a degree seeking student at another institution, wishing to take courses at UMKC and transfer them back to your home institution or you are a community member interested in taking a class for self fulfillment.

Returning users:

First-time users:

Log in to continue an application.

Create an account to start a new application.